

SUPER FLUX LED LAMP

PRELIMINARY SPEC

Part Number: L-7678C2VGC-Z



Technical Data

ATTENTION OBSERVE PRECAUTIONS FOR HANDLING ELECTROSTATIC DISCHARGE SENSITIVE DEVICES

Description

Static electricity and surge damage the LEDS. It is recommended to use a wrist band or anti-electrostatic glove when handling the LEDs.

All devices, equipment and machinery must be electrically grounded.

Features:

- * High Luminance output.
- * Design for High Current Operation.
- * Uniform Color.
- * Low Power Consumption.
- * Low Thermal Resistance.
- * Low Profile.
- * Packaged in tubes for use with automatic insertion equipment.
- * RoHS Compliant.

Benefits:

- *Outstanding Material Efficiency.
- *Electricity savings.
- *Maintenance savings.
- *Reliable and Rugged.

Typical Applications:

- *Automotive Exterior Lighting.
- *Electronic Signs and Signals.
- *Specialty Lighting.



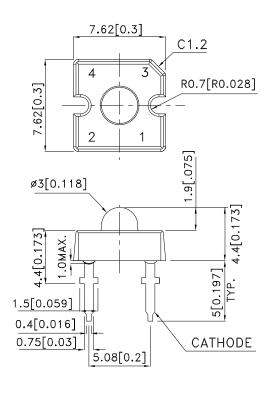


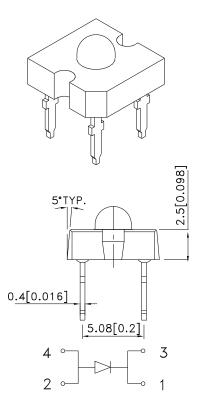
SPEC NO: DSAH0729 REV NO: V.3 DATE: JUL/16/2007 PAGE: 1 OF 4

APPROVED: WYNEC CHECKED: Allen Liu DRAWN: Y.H.CHEN ERP: 1101020126

Kingbright

Outline Drawings





PAGE: 2 OF 4

ERP: 1101020126

Notes:

- 1. All dimensions are in millimeters (inches).
- 2. Tolerance is ±0.25(0.01") unless otherwise noted.
- 3. Lead spacing is measured where the leads emerge from the package.
- 4. Specifications are subject to change without notice.

Absolute Maximum Ratings at TA=25°C

PARAMETER	VG-Z	UNITS
DC Forward Current	50	mA
Power dissipation	210	mW
Reverse Voltage	5	V
Operating Temperature	-40 To +85	°C
Storage Temperature	-55 To +85	°C
Lead Solder Temperature[1]	260°C For 5 Seconds	

1.1.5mm[0.06inch]below seating plane.

SPEC NO: DSAH0729 REV NO: V.3 DATE: JUL/16/2007
APPROVED: WYNEC CHECKED: Allen Liu DRAWN: Y.H.CHEN

Kingbright

Selection Guide

Part No.	LED COLOR	lv(cd @50 Min.		Viewing Angle[2] 201/2 Typ.
L-7678C2VGC-Z	Green (InGaN)	10	23	40°

Notes:

Optical Characteristics at TA=25°C I_F=50mA Rθj-a=200°C/W

DEVICE TYPE	PEAK WAVELENGTH λΡΕΑΚ (nm) TYP.	DOMINANT[1] WAVELENGTH λDOM (nm) TYP.	SPECTRAL LINE WAVELENGTH Δλ1/2(nm) TYP.
VG-Z	525	535	39

Note:

Electrical Characteristics at TA=25°C

DEVICE TYPE	VF (V	/OLTAGE [1] OLTS) ⑦ 0mA	REVERSE CURRENT Ir (uA) @ Vr=5V	CAPACITANCE C (pF) @ VF=0V F=1MHZ	THERMAL RESISTANCE Rθj -pin °C/W
	TYP.	MAX.	MAX.	TYP.	TYP.
VG-Z	3.5	4.2	10	65	130

Note:

 SPEC NO: DSAH0729
 REV NO: V.3
 DATE: JUL/16/2007
 PAGE: 3 OF 4

 APPROVED: WYNEC
 CHECKED: Allen Liu
 DRAWN: Y.H.CHEN
 ERP: 1101020126

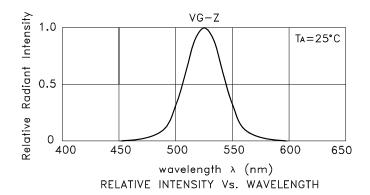
^{1.}Luminous intensity is measured with an integrating sphere after the device has stabilized; Luminous Intensity / luminous flux: +/-15%. 2.61/2 is the angle from optical centerline where the luminous intensity is 1/2 the optical centerline value.

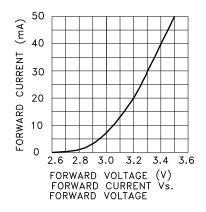
^{1.}The dominant wavelength is derived from the CIE Chromaticity Diagram and represents the perceived color of the device; Wavelength: +/-1nm.

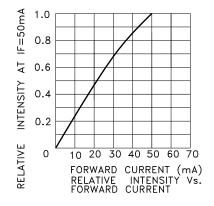
^{1.} Forward Voltage: +/-0.1V.

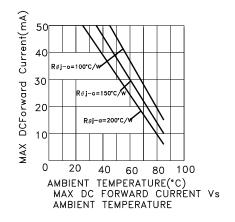
Kingbright

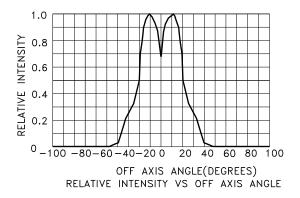
Figures











SPEC NO: DSAH0729 APPROVED: WYNEC REV NO: V.3 CHECKED: Allen Liu DATE: JUL/16/2007 DRAWN: Y.H.CHEN PAGE: 4 OF 4

ERP: 1101020126